

OPTIMIZE YOUTHFUL CELLS

YOUR REPORT INCLUDES

- 11 Key Optimization Areas
- 6 Step Optimization Plan
- Self-check questionnaires
- Foods to Increase
- Foods and additives to Avoid

Plan for:

This plan created by:

*None of these statements have been evaluated by the FDA. This product is not intended to diagnose, treat or prevent any disease or condition. It is intended to provide nutritional food information. The digital process does not provide reproducible indicators as it reflects the changing epigenetic environment at the quantum biological level. Nutritional Food Optimization should only be considered every 90 days. It is NOT recommended that a new Nutritional Food Plan be created within this period.



THE OPTIMIZE YOUTHFUL CELLS PROGRAM

AN INTRODUCTION

The youthful cell program is designed to optimize Anti Aging from the inside. The Food Plan, is a simple and enjoyable program designed to assist you in your quest for a more youthful glow and vitality. Your systems rely on a balanced diet to support your cells. Considering the avoidance of certain foods is also essential to optimization.

Your environment and diet controls up to 98% of the way in which your age will express. Currently you and almost everyone else on the planet are operating at a sub optimal nutritional level due to the effects of the environment. There include processed foods, low nutrient intake, poor absorption and environmental influences both at home and at work.

Many of the basic processes which are crucial to the aging processes of the body are supported and maintained by the nutritional environment that we create for ourselves. They are the key drivers to the main physiology of the body and vary according to out personal epigenetic influences.

To support your youthful self it is important to ensure that these processes are working in harmony at their optimal levels.

The youthful cell plan is designed to help identify many of the common environmental influences that can help to guide food choices, to provide you with a 90-Day Program.

Optimization is an awakening process, whereby you become aware of the impacts from your environment on your body and skin. The positive choices that you make allow you to become responsible for your own youthful destiny.

We hope that you enjoy the youthful cell program and wish you well on your journey.

Alfons Meyer, medical doctor

Marcus Stanton, medical doctor



THIS REPORT IS ONLY VALID FOR THE NEXT 90-DAYS

Your next Optimize Report date is:

Book today with your provider at:

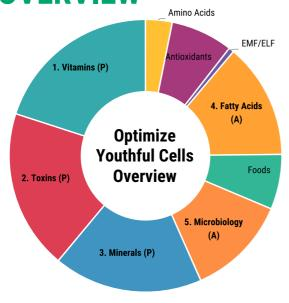
Phone:

Email:

With any regime change that supports wellness or performance it is most beneficial to follow a course of reports.

Being optimized, means staying in alignment with your epigenetic environment and adjusting your food and nutrient intake to meet your changing needs over time. We recommend that you do this every 90-days, as this is a natural cycle the body follows. Don't miss out and book your next report now based on the above date.

KEY OPTIMIZATION OVERVIEW



Foods to Avoid Summ	ary					
Peanuts	Grapes, purple					
Liquor	Walnut					
Pork	Poppy Seeds					
Beets	Kidney Beans					
Cherry, red	Beer					
For full food avoid indicators see table on page 12						

Additives to Avoid Summary	
E 124 Ponceau 4R	E 203 Calciumcorbat, sorbic acid
E 173 Aluminium	E 232 Sodium orthophenylphenate, Orthophenylphenol
E 520 Aluminium sulphate	E 1505 Triethyl citrate
E 559 Aluminium silicate (Kaolin)	E 959 Neohesperidin DC
E 577 Potassium gluconate	E 414 Gum arabic
For further information on food additives	see page 14.

Category	Indicator	Information
Vitamins	Vitamin B2. Vitamin C. Vitamin B9. Vitamin B12	For full results see the chart on page 4. For food sources refer to page 16.
Toxins	Toxic Metals	For full results see the chart on page 9. For food sources refer to page 17.
Minerals	Chromium. Iron. Molybdenum. Selenium	For full results see the chart on page 5. For food sources refer to page 16.
Fatty Acids	Eicosapentaenoic Acid - 3 (EPA)	For full results see the chart on page 6. For food sources refer to page 16.
Microbiology	Bacteria. Parasite. Fungus	For full results see the chart on page 10. For food sources refer to page 17.
Foods	Please refer to the list in your foods table on page 12 and your food additives table on page 14.	For full results see the chart on page 12.
Food Additives	Please refer to the food additives table and link on page 14.	For full results see the chart on page 14.

The Key Indicators Chart

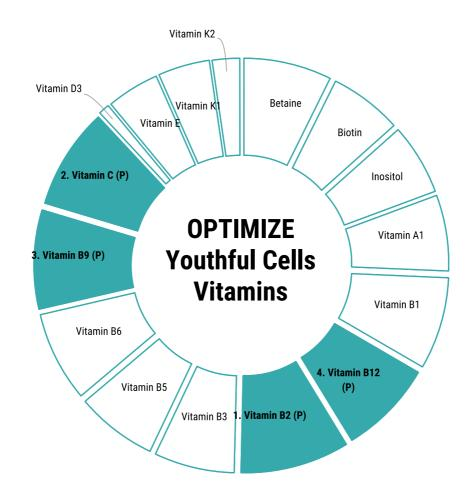
The larger the segment in the chart the higher the epigenetic relevancy indicator, which means the item is more of a **Priority** for you to address. Lesser items are marked **Advisory** or **Consider** and no indication means low relevance. These are indicators of underlying issues, which you should consider addressing using the suggested nutritional food intake programs.



VITAMINS INDICATORS

Priority - Increase Intake





Category Indicator Chart


The above chart provides you with an overview of the Vitamins indicators, which are specific to you. If this category is marked with a (Priority, Advisory or Consider) then these are items which you might wish to address through your nutritional food regime.



MINERALS INDICATORS

Priority - Increase Intake





Category Indicator Chart

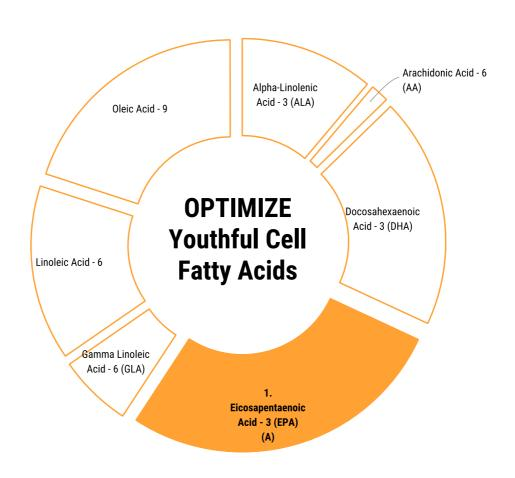
The above chart provides you with an overview of the Minerals indicators, which are specific to you. If this category is marked with a (Priority, Advisory or Consider) then these are items which you might wish to address through your nutritional food regime.



FATTY ACIDS INDICATORS

Advisory - Increase Intake





Category Indicator Chart


The above chart provides you with an overview of the EFAs indicators, which are specific to you. If this category is marked with a (Priority, Advisory or Consider) then these are items which you might wish to address through your nutritional food regime.



ANTIOXIDANTS INDICATORS

Consider - Increase Intake





Category Indicator Chart

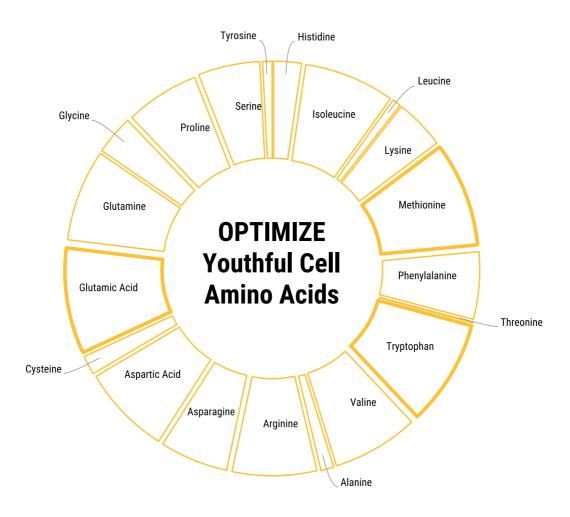
The above chart provides you with an overview of the Antioxidants indicators, which are specific to you. If this category is marked with a (Priority, Advisory or Consider) then these are items which you might wish to address through your nutritional food regime.



AMINO ACIDS INDICATORS

Consider - Increase Intake





Category Indicator Chart

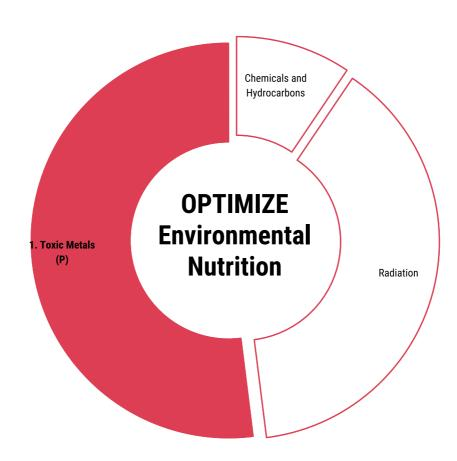
The above chart provides you with an overview of the Amino Acids indicators, which are specific to you. If this category is marked with a (Priority, Advisory or Consider) then these are items which you might wish to address through your nutritional food regime.



ENVIRONMENTAL CHALLENGE INDICATORS

Priority - Reduce Load





Category Indicator Chart

The above chart provides you with an overview of the Toxins indicators, which are specific to you. If this category is marked with a (Priority, Advisory or Consider) then these are items which you might wish to address through your nutritional food regime.

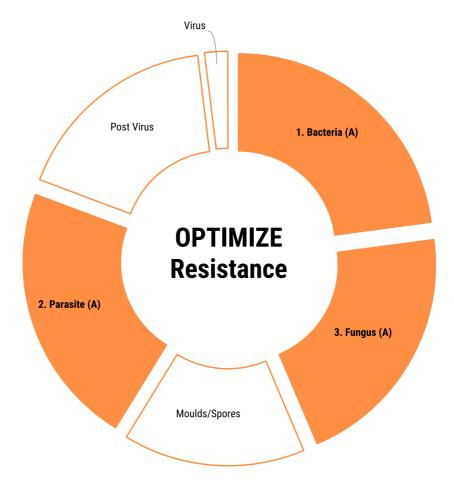


RESISTANCE INDICATORS

Advisory - Reduce Load



AN INDICATOR OF VIRUS OR POST VIRUS DOES NOT SUGGEST THE PRESENCE OF A COVID CONNECTED VIRUS. If the report recipient may have been exposed to an individual who has contracted a COVID infection, or is expressing symptoms of a COVID linked infection. It is recommended that they consider obtaining a separate COVID screening test.



Category Indicator Chart

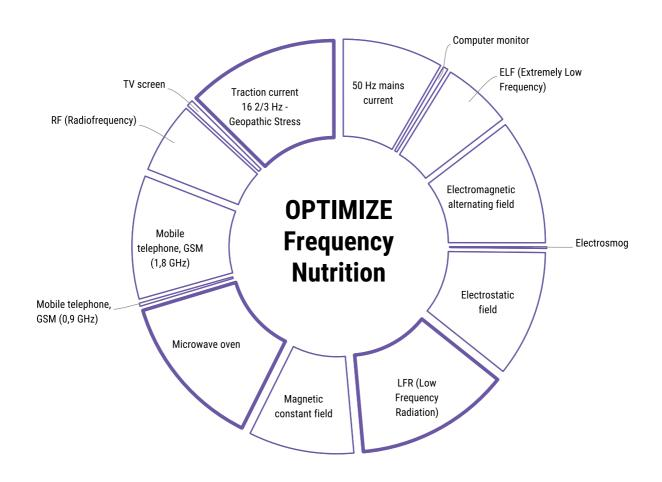
The above chart provides you with an overview of the Microbiology indicators, which are specific to you. If this category is marked with a (Priority, Advisory or Consider) then these are items which you might wish to address through your nutritional food regime.



FREQUENCY INTERFERENCE INDICATORS

Consider - Reduce Exposure





Category Indicators Chart

The above chart provides you with an overview of the Frequency Interference indicators, which are specific to you. If this category is marked with a (Priority, Advisory or Consider) then these are considered items which you might wish to address through your nutritional food regime.



90 DAY FOOD RESTRICTION

WARNING - THIS IS NOT A FOOD ALLERGY TEST. The foods listed here should be restricted for the next 90days only. ALL KNOWN ALLERGIES must continue to be avoided at all times.

Consider - Avoidance Recommended

DAIRY	Banana	Pomegranate	Pistachios	Leek
Cheese	Blackberry	Raspberry	Poppy Seeds	Lettuce
Cows Milk	Blueberry	Rhubarb	Safflower	Mushroom
Eggs	Cantaloupe	Strawberry	Sesame	Olives
Goats Milk	Cherry, red	Tangerine	Soya Beans	Onion
Sheep Milk	Currants	Watermelon	Sunflower	Parsnip
BEVERAGES	Dates	GRAINS	Walnut	Peas
Beer	Elderberry	Barley	VEGETABLES	Peppers, green
Chocolate	Figs	Buckwheat	Sprouts, alfalfa	Potatoes
Coffee	Gooseberry	Millet	Artichoke	Pumpkin
Liquor	Grapefruit	Oats	Asparagus	Red Pepper
Tea, black	Grapes, green	Quinoa	Avocado	Soya Beans
Wine	Grapes, purple	Rice	Beets	Spinach
FISH	Honeydew	Rye	Broccoli	Sprouts, bean
Clams	Kiwi	Spelt	Brussel Sprouts	Tomatoes
Cod	Lemon	Wheat	Cabbage	Yams
Crab	Lime	Wild Rice	Carrot	Zucchini
Herring	Loganberry	NUTS/SEEDS	Cauliflower	MEATS
Flounder	Mango	Almond	Celery	Beef
Salmon	Mulberry	Brazil Nuts	Chili Pepper	Chicken
Shrimp	Orange	Cashew	Corn	Duck
Sole	Papaya	Coconut	Cucumber	Goose
Trout	Peach	Hazelnut	Eggplant	Lamb
Tuna	Pear	Lentils	Garbanzo Beans	Pork
FRUIT	Pineapple	Macadamia Nuts	Garlic	Turkey
Apple	Plum,yellow	Peanuts	Green Beans	Venison
Apricot	Plums, purple	Pecans	Kidney Beans	

The food indicators list is from the epigenetic relevancy indicators and NOT a physical intolerance or allergy. Please continue to avoid foods that you know physically affect you. Please restrict these foods for a 90 day period.

Any indication in this report of an underlying food restriction does not relate to physical food Allergies. For allergy advice seek a medical profressional. If you know you are ALLERGIC to foods, you must always avoid them. Please refer to Food Restrictions page.



FOOD RESTRICTIONS

WARNING - THIS IS NOT A FOOD ALLERGY TEST.

The foods listed here should be restricted for the next 90-days only.

ALL KNOWN ALLERGIES must continue to be avoided at all times.

ABOUT FOOD RESTRICTIONS

There are many different levels at which foods can effect a person from the severe to the very mild but all have the ability to affect the wellness processes.

There are foods which you could be eating which show NO physical signs and symptoms of being a problem but which are not supporting the body's needs as they take up more energy to digest than the body gets in return. This puts pressure on the entire system and these foods are best restricted in the short term and up to 90-days.

ENERGY FLOW

When we are struggling against the foods we ingest, the body will end up using energy from another source in the body to digest and liberate key nutrients. This process leads to a compensation process which will leave another function unable to complete properly and this does not support overall function. So, it is important not only to eat foods which can support the overall status of the body. But also to adjust for foods which might not be best supporting and maintaining normal functions in the short to medium term.

HOW FOOD RESTRICTIONS SUPPORT NUTRITION

By removing foods in the short to medium term which might be contributing to a compensation in the energy flow of the body, we free it up to operate more efficiently. Each food that you adjust for (adjustment is different from avoidance) will better support the body and you will notice this difference both digestively and in the overall energy status of the body.

Food adjustment means replacing some foods with others which are better suited to support the body's wellness processes. You can find a list of foods to adjust for and foods to eat more of on pages 26, 29 and 30 of this report.

PLEASE NOTE: Any indication in this report of an underlying food restrictions does not relate to physical food allergies. For allergy advice seek a medical professional. If you know you are ALLERGIC to foods; you must always avoid these.







FOOD ADDITIVE AVOIDANCE

Consider - Avoidance Recommended

Food Additives Indicators	
E 124 Ponceau 4R	E 203 Calciumcorbat, sorbic acid
E 173 Aluminium	E 232 Sodium orthophenylphenate, Orthophenylphenol
E 520 Aluminium sulphate	E 1505 Triethyl citrate
E 559 Aluminium silicate (Kaolin)	E 959 Neohesperidin DC
E 577 Potassium gluconate	E 414 Gum arabic

ABOUT FOOD ADDITIVES

The best choices will always lead to optimized wellness and natural, unprocessed, home cooked food will always be best.

Therefore, the proper understanding of how food additives affect wellness is crucial in reaching your wellness goals. Here are some of the important food additive avoidances that we recommend. You must know that beyond reading labels on products you must understand and be able to choose the best resources for an optimal wellness.

Here are some of the food additive avoidances we recommend:

- 1. High Fructose Corn Syrup (HFCS) It has been implicated in affecting poor cardiovascular response, poor blood sugar management and body fat gain. Unfortunately, it is found in many popular foods, energy drinks and energy bars.
- 2. Aspartame: An unsafe however very popular food additive, considered to be an "excitotoxin, regular use of this substance may distort a brains cellular function and affect neurotransmitters. At the minimal this substance may lead to poor focus, cloudy cognitive function and brain fog that will adversely affect a peak wellness state.
- 3. Hydrolyzed Protein: This is a high allergenic protein resource that may cause drastic rises in blood sugar. It may increase your desire to eat more or possibly binge, it may contribute to a higher caloric intake by increasing or spiking blood sugar and your hunger response immediately after the intake of any product containing hydrolyzed protein.
- 4. Monosodium Glutamate: This is a hydrolyzed protein, it is in may energy bars and protein supplements, such as whey protein isolates or textured proteins and pre-prepared foods. This is utilized to fool the tongue into thinking these bars and shakes have a better taste profile than they may have.
- 5. Artificial Colors: They may cause false involuntary physical responses and hyperactivity. These artificial colorings are found in many sports, energy and protein drinks and everyday foods. As well as nutrition and energy bars and many consumable sports and fitness supplements.

In conclusion the best way to achieve optimized wellness is to avoid these unhealthy ingredients, as well as all of the additive indicators that appear in your personalize plan and listed above. This is just the tip of the iceberg and designed to bring to your attention, the issue of processed foods. Please note: Always read your food labels and as a helpful baseline, try to follow the USA FDA GRAS list. This stands for Generally Recognized as Safe: This is a USA /FDA designation that a chemical and or a substance added to a food is recognized as safe. This information has been provided to assist you in understanding more about and navigating around food additives, helping to achieve more optimized wellness.

The above list provides you with an overview of the food additives avoidance indicators for the client named in this report. It is recommended that the foods additives listed are avoided for the foreseeable future (minimum 90-day period).



90 DAY OPTIMIZE PLANTHIS REPORT IS ONLY VALID FOR THE NEXT 90-DAYS

Your next Optimize Report date is:

Book today with your provider at:

Phone:

Email:

With any regime change that supports wellness or performance it is most beneficial to follow a course of reports.

Being optimized, means staying in alignment with your epigenetic environment and adjusting your food and nutrient intake to meet your changing needs over time. We recommend that you do this every 90-days, as this is a natural cycle the body follows. Don't miss out and book your next report now based on the above date.

Step 1

The first and easiest step to optimizing is to restrict foods which might be causing stress to your body's digestive or immune system. Dealing with some foods can drain the body's energy resources and stop the absorption of nutrients which are crucial to enzyme and metabolic function. See the table below for foods that you should restrict for a minimum of 90-days.

START Day 1

Peanuts	Liquor	Pork	Beets	Cherry, red
Grapes, purple	Walnut	Poppy Seeds	Kidney Beans	Beer

Step 2

The second step of optimization is to avoid Environmental challenges, Interference indicators and food additives, which could be compromising your enzyme function through key nutrient depletion and contributing to poor cellular expression. Use the links below to download documents which will indicate common sources of these so that you can easily avoid them.

START Day 1

CLICK Here for more EMF/ELF Information

CLICK Here for more Toxins Information

CLICK Here for more Food Additives Information

Step 3

Step 3 of the optimizing process is to ensure that you are absorbing enough nutrients from the foods you are eating, in order to fully support all of the enzymes processes in the body. A good quality <u>systemic enzyme</u> can support the breakdown of foods in the stomach so that nutrients can be readily released for the body to process and use. A <u>natural multi-strain probiotic</u> will further assist with the breakdown and absoption of nutrients from the food you eat and ensure that the body's daily nutritional needs are supported.

START Day 1

Step 4

The next step for optimization is to ensure that the quality of your drinking water will support your body's need for hydration and waste removal and detoxing from EMFs. Water containing high levels of toxins (typical tap water) cannot be readily used by the body for its key functions. Ensure that you have a regular source of good guality drinking water and drink 1 to 2 liters daily.

START Day 1

Step 5

The next step for optimization is to increase your dietary intake of the foods which will help address the priority and advisory nutritional indicators highlighted in your report. This will help you to meet your body's nutritional needs and all around enzyme and metabolic functions, thereby supporting your wellness. See table Step 5 on page 29 for foods recommended for you.

START Day 30

Step 6

The final step of the optimize immunity & wellbeing plan is to support your body to deal with the Environmental Challenges or Resistance and Interference indicators, which could be contributing to poor cellular expression and metabolic function. See the table on page 30 for the specific foods and recommendations suggested for you.

START Day 40



90 DAY OPTIMIZE NUTRITION FOODS

PLEASE EXCLUDE THE FOODS TO AVOID ON PAGE 13, FROM THE RECOMMENDED FOODS BELOW

Optimize Indicator (STEP 5 - Nutrition)	Suggested Food Sources Day 30-90 (introduce as many foods as you can, at least 2 for each indicator)
Chromium	Brewer's yeast, brown rice, cheese, whole grains, dried beans, blackstrap molasses, beef, chicken, corn, eggs, mushrooms, potatoes, parsnip, capsicum, molasses
Iron	Spirulina, kelp, pumpkin seeds, sesame seeds, cocao, brazil nuts, cashew nuts, almonds, meat, fish, poultry, lentils and beans, grains
Molybdenum	Beans, cereal grains, dark green leafy vegetables, legumes, lentils, split peas, green peas, cauliflower, spinach, brown rice, oats
Selenium	Grains, brazil nuts, brewer's yeast, broccoli, brown rice, chicken, dairy products, garlic, kelp, molasses, onions, salmon, seafood, tuna, vegetables, wheat germ and whole grains, alfalfa, burdock root, cayenne, chamomile, fennel seed, nettle, parsley, butter, shiitake mushrooms, herring, turkey, peppermint
Vitamin B2	Cheese, leafy green vegetables, almonds, mature soybeans, asparagus, okra, chard, cottage cheese, yoghurt, eggs, mackerel, sardines, mushrooms, split peas, chicken,
Vitamin C	Blackcurrants, berries, green leafy vegetables, cabbage, spinach, broccoli, tomatoes, peppers, kiwi fruit, citrus fruits, kale, blackcurrant, guava
Vitamin B9	Black eyed peas, lentils, chick peas, lima beans, spinach, asparagus, lettuce, pak choi, collard greens, avocado, broccoli, mango, oranges, pomegranate
Vitamin B12	Sardines, mackerel, salmon, trout, tuna, lamb, milk, eggs and poultry, nori
Eicosapentaenoic Acid - 3 (EPA)	Mackerel, salmon, sardines, tuna, flax seeds, sunflower oil
Glutamic Acid	Pasta, Peanut Flour, Asparagus, Almond Nuts, Fresh Eggs, Dairy, FISH-Cod, Tuna and Salmon
Tryptophan	Egg, spirulina, cod, salmon, cheese, soya beans, pork, turkey, chicken, beef, lamb, oats, white rice
Methionine	Spirulina, cheese, beef, lamb, chicken, tuna, sardines, sunflower seeds, garlic, onion, egg yolks and sarsaparilla

If you find adding the suggested foods to your diet difficult, then you can choose to supplement your diet with nutritional supplements. Supplementation is not a replacement for eating a balanced and healthy diet but can be a way of helping to increase your intake of specific nutrients or nutrient groups. When taking supplements for Environmental Challenges and Resistance Indicators support, you should seek the advice of a qualified health professional who can advise you on the products and processes involved.



90 DAY OPTIMIZE NUTRITION FOODS

PLEASE EXCLUDE THE FOODS TO AVOID ON PAGE 13, FROM THE RECOMMENDED FOODS BELOW

Optimize Indicator (STEP 6 - Cleansing and Resistance)	Indicator	Suggested Food Sources Day 60-90 (introduce as many foods as you can, at least 2 for each indicator)						
Microbiology Foods	Bacteria	Garlic, Coconut Oil, Ginger, Fermented Foods, Lemon, Horseradish, Pineapple, Tumeric, Honey (manuka), cabbage						
Microbiology Foods	Parasite	Pumpkins seeds, coconut oil, pomegranate, papaya, garlic, horseradish, thyme, cayenne pepper, spring onions						
Microbiology Foods	Fungus	Garlic, Coconut Oil, Ginger, Onions, seaweed, olive oil, pumpkin seeds, cayenne pepper						
Toxin Foods Toxic Metals		Pectin foods – (apples, bananas, grapes, carrots, cabbage - all organic), Cilantro, wheatgrass, barley grass, chlorella, garlic, avocado, nuts and seeds, probiotic wholefoods						

Optimize Indicator (STEP 6 – Frequency Interference)	Suggested Food/Supplement Sources
EMF/ELF (Calcium Day 1-90)	Salmon, sardines, dark green leafy vegetables, almonds, asparagus, blackstrap molasses, brewer's yeast, broccoli, cabbage, carob, kale, mustard greens, figs, soybeans, tofu, watercress, chickweed, chicory, flaxseed, kelp, parsley, sesame, poppy seed
EMF/ELF (Water Day 1-90)	Good quality drinking water for cell optimization. (Avoid tap water, plastic bottled water or water of an unknown source)
EMF/ELF (Essential Fatty Acids Day 1-90)	Salmon, mackerel, sardines, herring, trout, flax seed, walnut, pumpkin seeds, hemp seeds, soy bean

If you find adding the suggested foods to your diet difficult, then you can choose to supplement your diet with nutritional supplements. Supplementation is not a replacement for eating a balanced and healthy diet but can be a way of helping to increase your intake of specific nutrients or nutrient groups. When taking supplements for Environmental Challenges and Resistance Indicators support, you should seek the advice of a qualified health professional who can advise you on the products and processes involved.



The process of optimizing varies for everyone and it's important to keep a track of the changes over time. The more optimized you become, the more difficult it can become to remember how things used to be. Keeping a record of your journey helps you to quantify the changes and motivates you to keep them. At that start, be sure to schedule the 4 dates that you are going to complete the questionnaires, helping to ensure you give yourself enough time to complete this thoughtfully.

DAY 1												DATE	
REACTION	SCALE	1	2	3	4	5	6	7	8	,	10		SCORE
TIRED	Extremely											Never	
TEMPERAMENT	Racy											Calm	
A LITTLE SNAPPY	Very Bad Tempered											Placid	
A LITTLE EMOTIONAL	Highly											Balanced	
FOOD DOESN'T DIGEST	Uncomfortable											No Problem	
SHORT TERM MEMORY	Forget Easily											Great Memory	
SUGAR CRAVINGS	Love Sweets											Don't Need Sugar	
LIBIDO	Very Low											High	
COLD HANDS OR FEET	Very Cold											Normal	
FEELING OF HOPELESSNESS	Depressed					11111						Life is Good	
MIGRAINE	Extreme											No Headaches	
THRUSH	Frequently											Never	
BOWEL MOVEMENTS	Irregular											Frequent/Normal	
CONSTIPATION	10 Days Apart											Every Day	
APPETITE	Always Snacking											Never Hungry	
ACNE	Extreme											Nil	
VOICE	Very Deep											Soft	
HIGHLY STRUNG	Volatile											Calm	
IRRITABLE BOWEL SYNDROME	Bad											No	
SLEEP PATTERNS	Poor											Very Good	
NUMBER OF HOURS OF SLEEP	10 or More											5-8	
RESTLESS LEGS	Often											Never	
LOWER BACK PAIN	Extreme											Never	
WIND/BLOATING	Often											Never	



The process of optimizing varies for everyone and it's important to keep a track of the changes over time. The more optimized you become, the more difficult it can become to remember how things used to be. Keeping a record of your journey helps you to quantify the changes and motivates you to keep them. At that start, be sure to schedule the 4 dates that you are going to complete the questionnaires, helping to ensure you give yourself enough time to complete this thoughtfully.

DAY 30												DATE	
REACTION	SCALE	1	2	3	4	5	6	7	8	,	10		SCORE
TIRED	Extremely	Т										Never	
TEMPERAMENT	Racy											Calm	
A LITTLE SNAPPY	Very Bad Tempered											Placid	
A LITTLE EMOTIONAL	Highly											Balanced	
FOOD DOESN'T DIGEST	Uncomfortable											No Problem	
SHORT TERM MEMORY	Forget Easily											Great Memory	
SUGAR CRAVINGS	Love Sweets											Don't Need Sugar	
LIBIDO	Very Low											High	
COLD HANDS OR FEET	Very Cold											Normal	
FEELING OF HOPELESSNESS	Depressed											Life is Good	
MIGRAINE	Extreme											No Headaches	
THRUSH	Frequently											Never	
BOWEL MOVEMENTS	Irregular											Frequent/Normal	
CONSTIPATION	10 Days Apart											Every Day	
APPETITE	Always Snacking											Never Hungry	
ACNE	Extreme											Nil	
VOICE	Very Deep											Soft	
HIGHLY STRUNG	Volatile											Calm	
IRRITABLE BOWEL SYNDROME	Bad											No	
SLEEP PATTERNS	Poor											Very Good	
NUMBER OF HOURS OF SLEEP	10 or More											5-8	
RESTLESS LEGS	Often											Never	
LOWER BACK PAIN	Extreme											Never	
WIND/BLOATING	Often											Never	



The process of optimizing varies for everyone and it's important to keep a track of the changes over time. The more optimized you become, the more difficult it can become to remember how things used to be. Keeping a record of your journey helps you to quantify the changes and motivates you to keep them. Now is the time to book yourself for a re-scan, which should be as close as possible to the end of the 90-days and after you have completed the final self-check.

DAY 60											DATE	
REACTION	SCALE	2	3	4	5	6	7	8	,	10	;	SCORE
TIRED	Extremely										Never	
TEMPERAMENT	Racy										Calm	
A LITTLE SNAPPY	Very Bad Tempered										Placid	
A LITTLE EMOTIONAL	Highly										Balanced	
FOOD DOESN'T DIGEST	Uncomfortable										No Problem	
SHORT TERM MEMORY	Forget Easily										Great Memory	
SUGAR CRAVINGS	Love Sweets										Don't Need Sugar	
LIBIDO	Very Low										High	
COLD HANDS OR FEET	Very Cold										Normal	
FEELING OF HOPELESSNESS	Depressed										Life is Good	
MIGRAINE	Extreme										No Headaches	
THRUSH	Frequently										Never	
BOWEL MOVEMENTS	Irregular										Frequent/Normal	
CONSTIPATION	10 Days Apart										Every Day	
APPETITE	Always Snacking										Never Hungry	
ACNE	Extreme										Nil	
VOICE	Very Deep										Soft	
HIGHLY STRUNG	Volatile										Calm	
IRRITABLE BOWEL SYNDROME	Bad										No	
SLEEP PATTERNS	Poor										Very Good	
NUMBER OF HOURS OF SLEEP	10 or More										5-8	
RESTLESS LEGS	Often										Never	
LOWER BACK PAIN	Extreme										Never	
WIND/BLOATING	Often										Never	



Compare your self-check questionnaires from day 1 to day 90 to get a feel for some of the tangible changes that optimization has brought about. Changes can vary but should generally be on an upward trend. If changes are occurring, then you can see for yourself that the process of optimizing is boosting your enzymes function, helping your genes to produce better cells, promoting an adaptable nervous system and improving your overall metabolic function. Now get your re-scan and keep up the good work and continue to Optimize.

DAY 90												DATE	
REACTION	SCALE	1	2	3	4	5	6	7	8	9	10	sc	CORE
TIRED	Extremely		Ī									Never	
TEMPERAMENT	Racy											Calm	
A LITTLE SNAPPY	Very Bad Tempered											Placid	
A LITTLE EMOTIONAL	Highly											Balanced	
FOOD DOESN'T DIGEST	Uncomfortable											No Problem	
SHORT TERM MEMORY	Forget Easily											Great Memory	
SUGAR CRAVINGS	Love Sweets											Don't Need Sugar	
LIBIDO	Very Low											High	
COLD HANDS OR FEET	Very Cold											Normal	
FEELING OF HOPELESSNESS	Depressed											Life is Good	
MIGRAINE	Extreme											No Headaches	
THRUSH	Frequently											Never	
BOWEL MOVEMENTS	Irregular											Frequent/Normal	
CONSTIPATION	10 Days Apart											Every Day	
APPETITE	Always Snacking											Never Hungry	
ACNE	Extreme											Nil	
VOICE	Very Deep											Soft	
HIGHLY STRUNG	Volatile											Calm	
IRRITABLE BOWEL SYNDROME	Bad											No	
SLEEP PATTERNS	Poor											Very Good	
NUMBER OF HOURS OF SLEEP	10 or More											5-8	
RESTLESS LEGS	Often											Never	
LOWER BACK PAIN	Extreme											Never	
WIND/BLOATING	Often											Never	

CELLBEING

THE OPTIMIZE YOUTHFUL CELLS PROGRAM

A PERSONALIZED DIET HELPS TO SUPPORT & MAINTAIN

- Skin and Body Processes
- Better resistance
- Sleep patterns
- Cleansing
- Optimum weight and shape
- Performance
- Energy Production

WHAT WE NEED TO CONSIDER TO OPTIMIZE YOUTHFUL CELLS

Nutrient Intake

Many soils are depleted of key nutrients and those that do exist are much lower than a generation ago. Even a healthy diet may not provide you with enough nutrients.



Processed Foods

These foods have a very low nutritional value, known as empty calories/carbs they actually create a deficit of key nutrients for the body.



Lifestyles

Lifestyles of high stress deplete the body of many nutrients and when combined with other factors leave many people malnourished of micro-nutrients.



Convenience

We like convenience in certain foods but it comes at a cost. The easiest of options often have the lowest of nutritional values.



VITAMINS



Vitamins are organic compounds which are needed to sustain life. You get vitamins from food, because the human body either does not produce enough of them or none at all. An organic compound contains carbon. When an organism (living thing) cannot produce enough of an organic chemical compound that it needs in tiny amounts, and has to get it from food, it is called a vitamin. Vitamins play a vital role in the enzymatic processes of your body and a shortage of them in your diet can cause a host of wellness related problems.

HOW VITAMINS SUPPORT NUTRITION

Many processes in the body require a variety of vitamins in order to function at their optimum level. Vitamins are a key part in the enzyme processes, which are the drivers behind all of the body's metabolic processes. You need a wide variety of vitamins to help support and maintain the myriad of underlying mechanisms, which will in turn support optimized wellness. The best source of vitamins you can get is from the foods you eat, where the vitamins are present with other nutrients which work synergistically to support your wellness.

VITAMIN RICH FOODS

- Red Peppers Chicken
- Seeds and Nuts
- Turkey • Fish
- Chickpeas
- Green Vegetables
- Apricots
- Grains



MINERALS

ABOUT MINERALS



Magnesium molecular model



Minerals are important for your body to stay healthy. Your body uses minerals for many different jobs, including building bones, making hormones and regulating your heartbeat.

There are two kinds of minerals: macro-minerals and trace minerals.

Macro-minerals are minerals your body needs in larger amounts. They include calcium, phosphorus, magnesium, sodium, potassium, chloride and sulphur. Your body needs just small amounts of trace minerals. These include iron manganese, copper, iodine, zinc, cobalt and selenium. The best way to get the minerals your body needs is by eating a wide variety of foods. However, even when eating a varied diet you often do not receive all of the required minerals and in the quantities the body needs. A broad spectrum mineral supplement should be considered.

HOW MINERALS SUPPORT NUTRITION

Many processes and structures in the body require minerals in order to function at their optimum level. Minerals are a key part in the enzyme processes which are the drivers behind all of the body's metabolic processes. They also play a role in structure, muscle action and nerve transmission. You need a wide variety of minerals to help support and maintain the myriad of underlying mechanisms which will in turn support optimized Wellness.

MINERAL RICH FOODS

- Green Leafy Vegetables
- Nuts (all)
- Whole ´
- Grains
- Fish
- Shellfish
- Broccoli
- Cabbage
- Kale
- Brown Rice
- Eggs
- Mushrooms
- Seaweed
- Lentils
- Beans
- Tomatoes
- *There are many other foods but these are



FATTY ACIDS

ABOUT FATTY ACIDS



Omega 3 molecular model



Many fish varieties, including salmon, are a good source of EFAs

Fatty acids, as they sound, are fats that are necessary within the human body. Though you have probably often heard the word 'fats' and associated it with bad health, there are some essential fatty acids that are necessary for your survival.

Without them, you could cause serious damage to different systems within the body. However, essential fatty acids are also not usually produced naturally within the body. This means that you have to obtain essential fatty acids by adding them to your diet.

HOW FATTY ACIDS SUPPORT NUTRITION

Many processes in the body require EFAs in order to function at their optimum level. EFAs are a key part in supporting the cell membranes and brain and nervous system of the body. Other regulatory processes require EFAs and they have protective qualities. You need a wide daily intake of EFAs to help support and maintain the myriad of underlying mechanisms which will in turn support optimized Wellness.

FATTY ACIDS RICH FOODS

Non-vegetal

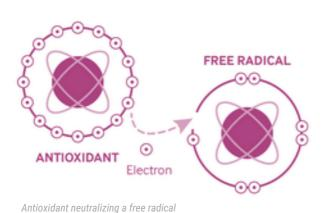
- Flavorad
- Saluilles
- Flaxseeu
- Saillion
- Walnuts
- Macker
- Homo
- Herrir
- Sood
- Trout

*There are many other foods but these are some of the common examples.



ANTIOXIDANTS

ABOUT ANTIOXIDANTS





Many berry varieties, including blueberries, are a good source of antioxidants

Antioxidants are substances that may protect cells in your body from free radical damage that can occur from exposure to certain chemicals, smoking, pollution, radiation and as a by-product of normal metabolism. Dietary antioxidants include selenium, vitamin A and related carotenoids, vitamins C and E, plus various phytochemicals such as lycopene, lutein, and quercetin.

You can find these antioxidants in many different foods. There are large amounts of antioxidants in fruits, vegetables, nuts, and whole grains and smaller amounts of antioxidants in meats, poultry and fish.

HOW ANTIOXIDANTS SUPPORT NUTRITION

Our body's produce a lot of free oxygen molecules and other by-products, which can lead to oxidative stress. Anti-oxidants are a key part in the processes which supports the body to deal with these issues. You need a wide variety of antioxidants to help support your body to deal with oxidation and which will in turn support optimized Wellness.

ANTIOXIDANT RICH FOODS

- Peppers
- Blueberries
 Cabbage
- Cranberries
- Apricots

Broccoli

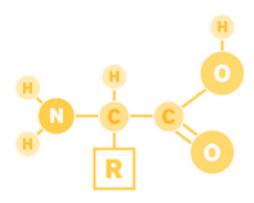
- Tomatoes
- Salmon
- Nuts and Seeds
- SardinesOnion
- Spinach
- Garlic

*There are many other foods but these are some of the common examples.



AMINO ACIDS

ABOUT AMINO ACIDS





Protein is needed by every living organism, and next to water, makes up the largest portion of our body weight since it is contained in muscles, organs, hair, etc. The protein used in making up the body is not directly derived from diet, but the dietary protein is broken down into amino acids, and the body then re-constitute these amino acids into the specific proteins needed.

Enzymes and hormones regulating body functions are also proteins. Amino acids are used in most body processes from regulating the way the body works to how the brain functions—they activate and utilize vitamins and other nutrients.

HOW AMINO ACIDS SUPPORT NUTRITION

Many processes in the body are supported by amino acids in order to function at their optimum level. Amino acids are a key part in the enzyme processes and the protein building which the body needs for everyday maintenance. You need a wide variety of amino acids to help support and maintain the myriad of underlying mechanisms which will in turn support optimized Wellness.

AMINO ACID RICH FOODS

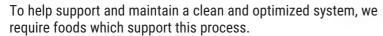
- Meat
- Nuts
- Dairy
- Spirulina
- Seeds
- Poultry
- Chickneas
- Searood
- Cilickpeas
- Onion
- Vegetables
- Danner
- Grain
- getables Pep



ENVIRONMENTAL CHALLENGES

ABOUT CLEANSING FOODS

Our environment has changed dramatically since the industrial revolution and one of the biggest changes has come about in the area of man-made elements. We can accumulate many influences which are not well tolerated by the body and which we should get rid of through the body's natural elimination processes. However, these processes were not designed to cope with the amount and variety of man-made elements which they are now required to. This requires extra support from your diet





There are many foods which can support your body's daily cleansing needs and which will help to maintain the systems at their optimum function. Typical cleaning foods are green foods, wholefoods, nuts, seeds and herbs. But there are many and it's important to get good selection of different foods which have this ability into your nutritional food intake.

BALANCING ENVIRONMENTAL EXPOSURES

The body has systems which are designed to help it cleanse itself of accumulated waste. Certain foods can support the systems which carry out this function and ensure that they do not get over burdened. You have organs and systems which can assist with your help. You need a wide variety of foods to help support and maintain the myriad of underlying cleansing mechanisms which will in turn support optimized Wellness.

CLEANSING SUPPORT FOODS

- Beets
- Sweet Potatoes
- Lemon
- Green Leafy Vegetables
- Apple
- Garlic
- Onions
- Nuts and seeds
- Probiotics

If there are foods recommended for you, see the tables on page 30.



RESISTANCE FOODS

ABOUT RESISTANCE FOODS

On a daily basis our body's come under attack by micro-organisms that can weaken our ability to defend ourselves.

We have natural processes which are designed to enable us to resist these attacks and there are many foods which can support our natural ability to defend against these invaders.



By eating a diet rich in certain foods, you can keep your natural resistance in good shape and allow your body to naturally defend itself. Typical foods groups which can support this natural process are, herbs, fruits, vegetables, prebiotics and probiotics. An overall good healthy diet, with moderate exercise will maintain good resistance and support the normal function of your defensive systems.

KEEPING OUR RESISTANCE STRONG

Your body has an entire system dedicated to naturally resisting outside invaders and providing good protection to your cells and organs.

This system requires a good overall and balanced nutritional intake to support it and help maintain all aspects of defense. There are other certain foods which can actively boost the system and help the body produce more elements which can resist invaders.

RESISTANCE SUPPORT FOODS


- Garlic
- Ginge
- Pineapple
- Elderberry
- Onions
- Coconut Oil
- Pumpkin Seeds
- Broccoli

For specific foods that maybe recommended for you see page 30



FREQUENCY INTERFERENCE

ABOUT INTERFERENCE FOODS





Modern day electrical supply and technologies are largely powered by or utilize frequencies at the very low spectrum range. These are considered non-ionizing forms of EM radiation in the 50Hz to 1GHz range. There are many forms of natural frequency like visible light or ultra violet, even the body and its cells have a very weak frequency field. Modern forms of frequency appear not to be very compatible with the body's own fields and this is starting to create knock on effects for wellness. These factors can interfere with everyday communication within your body and you should be eating a wide variety of foods which can support and maintain normal function.

REDUCE EXPOSURE TO FREQUENCY INTERFERENCE

As of yet, we do not fully understand the effects that our modern electrical environments are having on our wellness processes. However, it is clear that there is some effect and that it would be wise to start introducing foods which can help support the body and maintain systems which may come under pressure from the electrical appliances which we use on a daily basis both at home and work. Structured water may support cellular communication and help conserve energy in the system.

INTERFERENCE SUPPORT FOODS

- Spirulina
- Vitamin D3
- Curcumin
- EFAs
- Calcium
- Melatonin
- B Vitamins
- Sulfur

See page 30 for specific foods



FAQS

Q. Is this report a treatment plan for my illness?

A. NO, the report is not intended for the treatment or cure of any condition or illness.

Q. What are epigenetic factors?

A. Epigenetics is the study of the everyday influences in your diet, environment and lifestyle that affect how your genes express. In some cases, up to 98% of gene expression (the way the body is physically, mentally and emotionally) is controlled by the environment in which you live

Q. Does that mean that I can control my genes?

A. To a large degree yes, genes have the ability to express in a number of ways, sometimes thousands of ways for the same gene. By changing the environment, you can find the best gene expression to support your wellness.

Q. Are the nutrients listed deficiencies?

A. No, not necessarily as we are not physically measuring the amount of the nutrient to compare with deficiency tables. You could be within normal levels by conventional measure but still require more of a certain nutrient because of a lifestyle factor, like exercise for example.

Q. What are you measuring?

A. The system is not a measurement as it does not have a scale by which data can be compared. Through the process of resonance, we determine the relevancy of an item by the ability of the system to detect resonance within the digital sample and reflect this in the size of the chart segment.

Q. What is resonance?

A. When two systems have frequencies which are comparable they come into resonance. When the opera singer hits a note which resonates with the glass, it is able to absorb the energy from that note, until so much is stored, that the glass shatters.

Q. Is the largest segment the most important?

A. Only within the context of the chart that it is in. As a chart can only add up to 100% of the total picture for that category, you cannot compare a chart with 3 categories with one that has 17.

Q. What does an outlined segment mean?

A. Those segments with outlines are designated as 'consider' items, which still have moderate relevance but are not priority issues.

Q. Are the foods listed allergies?

A. No, we are not physically assessing immune response to the foods and they are not on the allergy spectrum. If there are foods to which you know or suspect you are allergic, then you should avoid these even if they are not on your restrictions list.

Q. Why should I restrict certain foods?

A. There are some foods to which we have limited genetic experience, we often have natural aversions to these. There are others which we eat too much of because we are creatures of habit and from time to time certain foods are just not compatible with our lifestyles. These foods are best restricted for a 90-day period.

Q. Are the toxins in my 'Environmental Challenges' chart poisoning me?

A. The system does not physically measure toxins in the body and so cannot be used to confirm their presence. The resonance can be epigenetic in nature meaning that the toxins could cause some poor gene expression if exposure does occur.

Q. My report says I have parasites; can you prove it?

A. The report does not confirm the presence of parasites (although we all carry them) but only the resonance indication that could be a predisposition to parasites and eating the right foods may help with this.

Q. Why is the plan for 90 days?

A. When you change your diet, environment and lifestyle, it takes time for the body to react physically. After 90-days your body has gone through a reasonable support cycle and can be effectively checked again.

Q. Why do I need a follow up report, surely they will be the same?

A. At a pure epigenetic level the body is homeodynamic, which means constantly adapting to the environment in a non-linear way. As we age, changes jobs, eat differently, get married, have kids, read a different paper, start exercising, stop exercising and hundreds upon hundreds of different daily/weekly/monthly changes, so our bodies need supporting in different ways.

Q. When will I notice the change?

A. That's impossible to say as there are so many variables and each person and set of circumstances is unique. You should notice change within the first 30 days but it can take up to 90 days and even beyond in some cases.



BEAUTY & AGING STARTS ON THE INSIDE. OPTIMIZE YOUR CELLULAR SELF TODAY.

THANK YOU FOR INVESTING YOUR
TIME AND RESOURCES INTO
OPTIMIZING YOUR YOUTHFUL SELF.

EMPOWER YOUR YOUTHFULNESS AND TAKE THE QUANTUM LEAP TO OPTIMAL AGING.

DISCLAIMER:

NONE OF THESE STATEMENTS HAVE BEEN EVALUATED BY THE FDA. THIS PRODUCT IS NOT INTENDED TO DIAGNOSE, TREAT, CURE OR PREVENT ANY DISEASE OR CONDITION. IT IS INTENDED TO PROVIDE NUTRITIONAL FOOD INFORMATION. THE DIGITAL PROCESS DOES NOT PROVIDE REPRODUCIBLE INDICATORS AS IT REFLECTS THE CHANING EPIGENETIC AT THE QUNTUM BIOLOGICAL LEVEL. NUTRINIONAL FOOD OPTIMIZATION SHOULD ONLY BE CONSIDERED EVERY 90 DAYS. IT IS NOT RECOMMENDED THAT A NEW NUTRITIONAL FOOD PLAN BE CREATED WITHIN THIS PERIOD.

cell-wellbeing.com